

Dual-polarized (with connectors) parabolic antenna **JRMD-900-6 MIMO** is designed for links with MIMO mode at the 6 GHz frequency band. Precise performance with deep reflector dish complies with standard ETSI class 2.

Electrical parameters:

Frequency range 5.9 – 7.125 GHz

Gain $33.0 \pm 1 \, \mathrm{dBi}$

Front to back ratio ≥ 53 dB

Beamwidth_{-3 dB} 3.1°

VSWR < 1.4

Polarization Linear, vertical/horizontal or 45°

Electrical Compliance Class 2 ETSI EN 302-217-4-2 v1.5.1

Isolation between connectors ≥ 35 dB

Type of connectors R-SMA or N

Mechanical parameters:

Parabola Ø 900 mm , aluminium alloy

Radome UV steady plastic ABS

Installation for mast Ø 40 – 120 mm

Operating wind load 140 km/h (87 mph)

Survival wind load 210 km/h (130 mph)

Weight of antenna 8.2 kg (18.1 lbs.)

of holder 3.2 kg (7.1 lbs.)

Shipping dimensions 1000 x 990 x 430 mm / 18 kg (39.7 lbs.)

www.jirous.com

Parabolic antenna JRMD-900-6 MIMO

Usage:

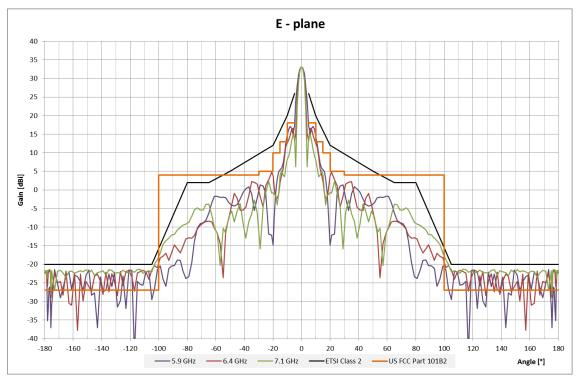
- deep parabola for better electrical parameters
- easy to assembly: first the holder and then the antenna only by 2 screws
- fine setting elevation (of gradient) ± 20° and azimuth ± 16°
- fine setting polarization ± 5°
- · extreme wind stability

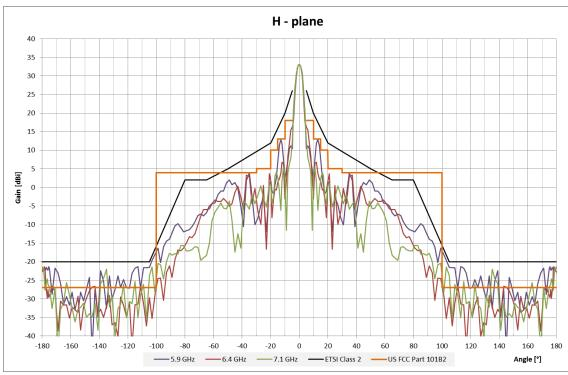
The antenna is supplied together with a holder that allows easy mounting on a mast. Holder can be installed separately on the mast. Subsequently, you can simply hang up the antenna with microwave unit into it. The holder allows precise adjustment in both directions. Ready for right and left side mounting.

In the areas with the expected occurrence of the strong winds mounting on the mast with minimal ϕ 70 mm is recommended.



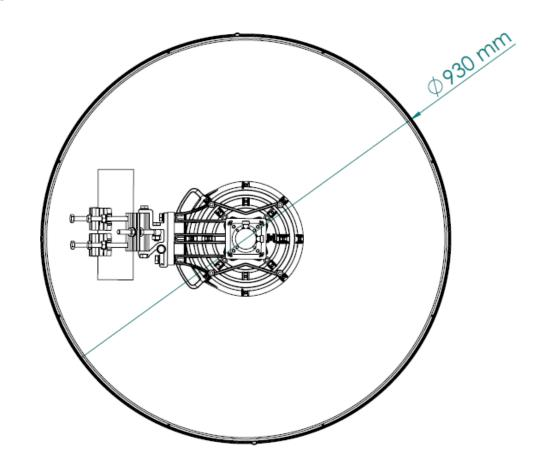
Measurement of radiation pattern:

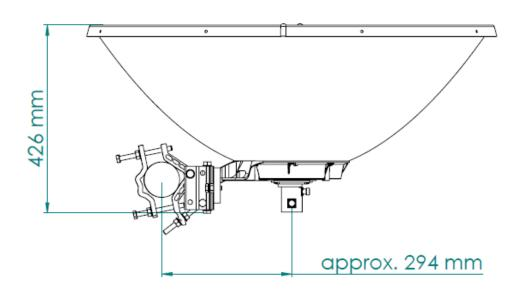




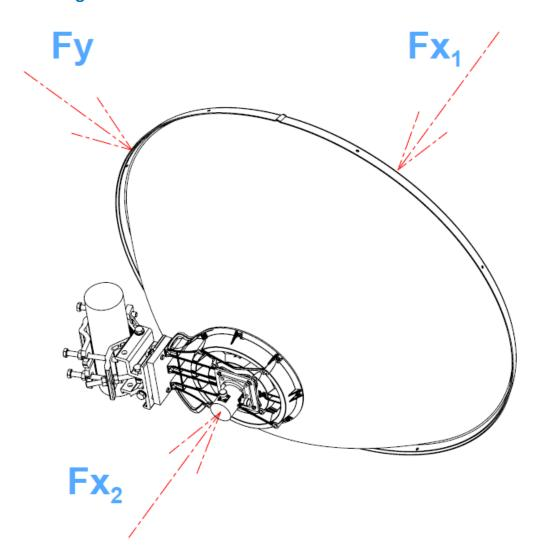


Outline:





Wind loading:



Wind loading 200 km/h [125 mph]

Direction	Force [N]	Force [lbf]
Fx ₁	1443	324.4
Fx ₂	1324	297.65
Fy	200	45